

HSBC ETFs PLC

HSBC MSCI WORLD ISLAMIC SCREENED UCITS ETF

Marketing communication | Monthly report 31 May 2025 | HIWO LN | USD (Acc)

This product is based overseas and is not subject to UK sustainable investment labelling and disclosure requirements.



Investment objective

The Fund aims to track as closely as possible the returns of the MSCI World Islamic Universal Screened Select Index (the Index), while integrating environmental, social and governance (ESG) metrics. The Fund will invest in or gain exposure to shares of companies which make up the Index. The Fund qualifies under Article 8 of SFDR.



Investment strategy

The Index is a subset of the MSCI World Islamic Index (Parent Index), and is made up of large and mid-cap companies across 23 developed markets countries, that comply with Shariah investment principles, as defined by the Index Provider.

The Index is constructed by applying values- and climate-based exclusionary criteria, this includes (but is not limited to) companies with exposure to: controversial weapons, tobacco, thermal coal mining and breaching the United Nations Global Compact (UNGC) principles.

The Fund will be passively managed and will aim to invest in the shares of the companies in generally the same proportion as in the Index. The Shariah committee monitors the Fund periodically and issues an annual Shariah certificate on the Fund's compliance with Shariah principles.

The Fund may invest up to 35% of its assets in securities from a single issuer during exceptional market conditions.

See the Prospectus for a full description of the investment objectives and derivative usage.



Main risks

- The value of investible securities can change over time due to a wide variety of factors, including but not limited to: political and economic news, government policy, changes in demographics, cultures and populations, natural or human-caused disasters etc.
- To the extent that the Fund seeks to replicate index performance by holding individual securities, there is no guarantee that its composition or performance will exactly match that of the target index at any given time ("tracking error").
- Derivatives may be used by the Fund, and these can behave unexpectedly. The pricing and volatility of many derivatives may diverge from strictly reflecting the pricing or volatility of their underlying reference(s), instrument or asset.

Fund facts

Fund manager	HSBC Global Asset Management (UK) Limited
Custodian	HSBC Continental Europe
Fund administrator	HSBC Securities Services (Ireland) DAC

Key metrics NAV per share USD 25.78 Performance 1 month 7.67% **Fund facts** UCITS V compliant Vec UK reporting fund status Yes (UKRS) ISA eligible Yes Dividend treatment Accumulating USD Dividend currency USD Fund base currency Currency Hedged Not Hedged Share class base currency USD Domicile Ireland 30 November 2022 Inception date 2.333,000 Shares outstanding Fund size USD 60,148,367

Share class details

Issuer **HSBC ETFs PLC** Fiscal year end Dec Fees and expenses Ongoing charge figure¹ 0.300%

100% MSCI World Islamic

Universal Screened Select

Index

Physical- Full

Codes

Reference

benchmark

SIPP eligible

Replication method

IE000X9FTI22 ISIN **BMY9P01**

¹Ongoing Charges Figure is based on expenses over a year. The figure includes annual management charge but not the transaction costs. Such figures may vary from time to time.

Past performance does not predict future returns. The figures are calculated in the share class base currency, dividend reinvested, net

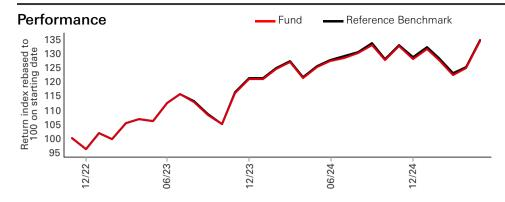
This is a marketing communication. Please refer to the prospectus and to the KID before making any final investment decisions.

For definition of terms, please refer to the Glossary QR code and Prospectus.

Prior to 30/04/2025 the Benchmark was MSCI World Islamic Universal ESG Screened Index (USD unhedged Total Net Return)

Prior to 30/04/2025 the fund name was HSBC MSCI WORLD ISLAMIC ESG UCITS ETF

Source: HSBC Asset Management, data as at 31 May 2025



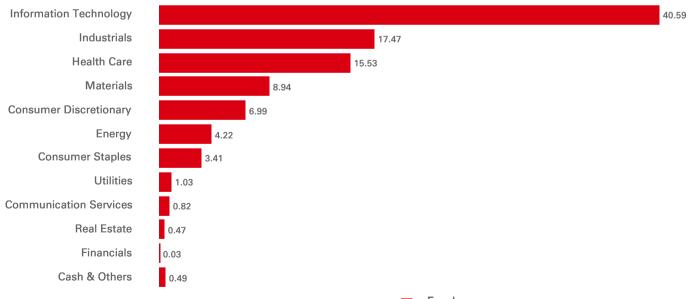
Performance (%)	YTD	1 month	3 months	6 months	1 year	3 years ann	5 years ann	Since inception ann
Fund	4.84	7.67	5.10	1.31	7.33			12.48
Reference Benchmark	4.85	7.67	5.09	1.34	7.47			12.66
Tracking difference	-0.02	0.00	0.01	-0.03	-0.14			-0.18
Tracking error					0.07			0.08

	31/05/24-	31/05/23-	31/05/22-	31/05/21-	31/05/20-
Rolling performance (%)	31/05/25	31/05/24	31/05/23	31/05/22	31/05/21
Fund	7.33	18.07			
Reference Benchmark	7.47	18.34			

Equity characteristics	Fund	Reference Benchmark
No. of holdings ex cash	362	377
Average market cap (USD Mil)	451,540	451,724
Price/earning ratio	20.14	20.15


Benchmark information	
Index name	100% MSCI World Islamic Universal Screened Select Index
Index currency	USD
Benchmark type	Net Return
TR Index Bloomberg Ticke	r NU749189
TR Index Reuters RIC	.MIWO0I0S2NUS

Sector allocation (%)



Fund

Geographical allocation (%)



Fund

Top 10 holdings	Sector	Weight (%)
Microsoft Corp	Information Technology	9.25
Tesla Inc	Consumer Discretionary	3.25
ASML Holding NV	Information Technology	2.53
Salesforce Inc	Information Technology	2.21
Cisco Systems Inc	Information Technology	2.17
Novo Nordisk A/S	Health Care	1.92
Novartis AG	Health Care	1.89
Intuit Inc	Information Technology	1.82
ServiceNow Inc	Information Technology	1.81
Accenture PLC	Information Technology	1.72

Exchange name	Listing date	Trading currency	Trading hours	Bloomberg ticker	Reuters RIC	iNAV Bloomberg	iNAV Reuters
LONDON STOCK EXCHANGE	01 Dec 2022	USD		HIWO LN	HIWO.L		
LONDON STOCK EXCHANGE	01 Dec 2022	GBP		HIWS LN	HIWS.L		
NYSE EURONEXT - EURONEXT PARIS		EUR					
SIX SWISS EXCHANGE		EUR					
LONDON STOCK EXCHANGE	01 Dec 2022	USD	08:00 - 16:30	HIWO LN	HIWO.L	HIWOUSIV	HIWOUSDINAV =SOLA
LONDON STOCK EXCHANGE	01 Dec 2022	GBP	08:00 - 16:30	HIWS LN	HIWS.L	HIWSGPIV	HIWSGBPINAV =SOLA
NYSE EURONEXT - EURONEXT PARIS	09 Dec 2022	EUR	09:00 - 17:30	HIWS FP	HIWS.PA	HIWSEUIV	HIWSEURINAV =SOLA
SIX SWISS EXCHANGE		CHF					
SIX SWISS EXCHANGE	01 Mar 2023	USD		HIWO SW	A3D1V2	HIWOUSIV	HIWOUSDINAV =SOLA

HSBC ETFs PLC HSBC MSCI WORLD ISLAMIC SCREENED UCITS ETF

Monthly report 31 May 2025 | HIWO LN | USD (Acc)

MSCI ESG Score	ESG score	E	S	G
Fund	7.8	6.4	5.7	6.1
Broad market index	7.1	6.3	5.3	5.7

The MSCI ESG Key Issue Score is the numerical, weighted average of MSCI's E, S, and G pillar scores. A higher number indicates a more favourable ESG profile in the view of MSCI.

The weighted averages of the Key Issue Scores are aggregated and companies' scores are normalized by their industries. After any overrides are factored in, each company's Final Industry-Adjusted Score corresponds to a rating.

For more information, see MSCI ESG Ratings Methodology @ https://www.msci.com/esg-and-climate-methodologies

Broad Market Index: MSCI World Islamic

Source: HSBC Asset Management, data as at 31 May 2025

Risk disclosures

- Investment Leverage occurs when the economic exposure is greater than the amount invested, such as when derivatives are used. A Fund that employs leverage may experience greater gains and/or losses due to the amplification effect from a movement in the price of the reference source.
- · Where overseas investments are held the rate of currency exchange may cause the value of such investments to go down as well as up.
- Further information on the potential risks can be found in the Key Information Document (KID) and/or the Prospectus or Offering Memorandum.

Follow us on:



HSBC Asset Management

E-mail: etf.client.services@hsbc.com Website: www.etf.hsbc.com For more information please contact us at E-mail:

Wholesale.clientservices@hsbc.com. www.assetmanagement.hsbc.com/uk To help improve our service and in the interests of security we may record and/ or monitor your communication with us.





www.assetmanagement.hsbc.co.uk/en/ api/v1/download/document/ gb00b80qg615/gb/en/glossary

Index disclaimer

Source: MSCI. The MSCI information may only be used for your internal use, may not be reproduced or redisseminated in any form and may not be used as a basis for or a component of any financial instruments or products or indices. None of the MSCI information is intended to constitute investment advice or a recommendation to make (or refrain from making) any kind of investment decision and may not be relied on as such. Historical data and analysis should not be taken as an indication or guarantee of any future performance analysis, forecast or prediction. The MSCI information is provided on an "as is" basis and the user of this information assumes the entire risk of any use made of this information. MSCI, each of its affiliates and each other person involved in or related to compiling, computing or creating any MSCI information (collectively, the "MSCI Parties") expressly disclaims all warranties (including, without limitation, any warranties of originality, accuracy, completeness, timeliness, noninfringement, merchantability and fitness for a particular purpose) with respect to this information. Without limiting any of the foregoing, in no event shall any MSCI Party have any liability for any direct, indirect, special, incidental, punitive, consequential (including, without limitation, lost profits) or any other damages. (www.msci.com)

Source: HSBC Asset Management, data as at 31 May 2025

Monthly report 31 May 2025 | HIWO LN | USD (Acc)

Important information

The material contained herein is for marketing purposes and is for your information only. This document is not contractually binding nor are we required to provide this to you by any legislative provision. It does not constitute legal, tax or investment advice or a recommendation to any reader of this material to buy or sell investments. You must not, therefore, rely on the content of this document when making any investment decisions. This material is not intended for distribution to or use by any person or entity in any jurisdiction or country where such distribution or use would be contrary to law or regulation. This material is not and should not be construed as an offer to sell or the solicitation of an offer to purchase or subscribe to any investment.

Any views expressed were held at the time of preparation and are subject to change without notice. While any forecast, projection or target where provided is indicative only and not guaranteed in any way. HSBC Global Asset Management (UK) Limited accepts no liability for any failure to meet such forecast, projection or target.

This fund is a sub-fund of HSBC ETFs plc ("the Company"), an investment company with variable capital and segregated liability between sub-funds, incorporated in Ireland as a public limited company, and is authorised by the Central Bank of Ireland. The company is constituted as an umbrella fund, with segregated liability between sub-funds. Shares purchased on the secondary market cannot usually be sold directly back to the Company. Investors must buy and sell shares on the secondary market with the assistance of an intermediary (e.g. a stockbroker) and may incur fees for doing so. In addition, investors may pay more than the current Net Asset Value per share when buying shares and may receive less than the current Net Asset Value per Share when selling them. UK based investors in HSBC ETFs plc are advised that they may not be afforded some of the protections conveyed by the Financial Services and Markets Act (2000), ("the Act"). The Company is recognised in the United Kingdom by the Financial Conduct Authority under section 264 of the Act. The shares in HSBC ETFs plc have not been and will not be offered for sale or sold in the United States of America, its territories or possessions and all areas subject to its jurisdiction, or to United States Persons. Affiliated companies of HSBC Global Asset Management (UK) Limited may make markets in HSBC ETFs plc. All applications are made on the basis of the current HSBC ETFs plc Prospectus, relevant Key Investor Information Document ("KIID"), Supplementary Information Document (SID) and Fund supplement, and most recent annual and semi-annual reports, which can be obtained upon request free of charge from HSBC Global Asset Management (UK) Limited, 8 Canada Square, Canary Wharf, London, E14 5HQ. UK, or from a stockbroker or financial adviser. The indicative intra-day net asset value of the sub-fund[s] is available on at least one major market data vendor terminal such as Bloomberg, as well as on a wide range of websites that display stock market data, including www.reuter

Investors and potential investors should read and note the risk warnings in the prospectus, relevant KIID and Fund supplement (where available) and additionally, in the case of retail clients, the information contained in the supporting SID.

Further information about the Company including the Prospectus, the most recent annual and semi-annual reports of the Company and the latest share prices, may be obtained free of charge, in English, from the Administrator by emailing ifsinvestorqueries@hsbc.com, or by visiting www.etf.hsbc.com. Details of the underlying investments of the fund are available on www.etf.hsbc.com. The indicative intra-day net asset value of the fund is available on at least one major market data vendor terminal such as Bloomberg, as well as on a wide range of websites that display stock market data, including www.reuters.com.

The most recent Prospectus is available in English, German and French. Key Investor Information Document (KID) are available in the local language where they are registered.

To help improve our service and in the interests of security we may record and/or monitor your communication with us. HSBC Global Asset Management (UK) Limited provides information to Institutions, Professional Advisers and their clients on the investment products and services of the HSBC Group.

Approved for issue in the UK by HSBC Global Asset Management (UK) Limited, who are authorised and regulated by the Financial Conduct Authority. www.assetmanagement.hsbc.co.uk

Copyright © HSBC Global Asset Management (UK) Limited 2025. All rights reserved.

Further Information can be found in the prospectus and in our Key Investor Information Documents published in our Fund Centre at www.assetmanagement.hsbc.co.uk

Term: The management company cannot terminate the Fund unilaterally. The Board of Directors may furthermore decide to liquidate the Fund in certain circumstances set out in the prospectus and articles of incorporation of the Fund. Further additional and complete information (including but not limited to) investor rights, costs and charges, please refer to the prospectus.

Detailed information for article 8 and 9 sustainable investment products, as categorised under the Sustainable Finance Disclosure Regulation (SFDR), including; description of the environmental or social characteristics or the sustainable investment objective; methodologies used to assess, measure and monitor the environmental or social characteristics and the impact of the selected sustainable investments and; objectives and benchmark information, can be found at: https://www.assetmanagement.hsbc.co.uk/en/intermediary/investment-expertise/sustainable-investments/sustainable-investment-product-offering