Emirates Islamic Money Market Fund

Fact Sheet November 2022

Emirates NBD

ASSET MANAGEMENT

Signatory of:

Details

Fund Manager	Emirates NBD Fund Managers (Jersey) Ltd
Investment Manager	Emirates NBD Asset Management Ltd regulated by the Dubai Financial Services Authority
Lead Manager	Bindu Stephen
Domicile	Jersey, Channel Islands
Fund Launch Date	14 April 2010
Current Fund Size	USD 226.4 million
Dealing Frequency	Daily

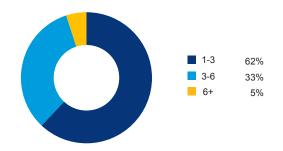
Life Company Codes

Utmost	EMGE
Hansard	MC135 / MC1352
Quilter International	97912 (USD)
Oman Insurance Company	H88
Salama	JE00B5TIJ560
Zurich	3JUSD (Singles) 3LUSD (Regulars)

Key Metrics*

Gross Yield	3.44%
Weighted Average Maturity	84 days

Months to Maturity*



* Source: Emirates NBD Asset Management analysis as at 29th November 2022. All Shari'a compliant products and services are approved by the Shari'a Supervisory Board of Emirates NBD Asset Management Limited.

Contact Details

Email: assetmanagement@emiratesnbd.com Tel: +971 4 370 0022 Website: www.emiratesnbd.com/assetmanagement

Investment Objective

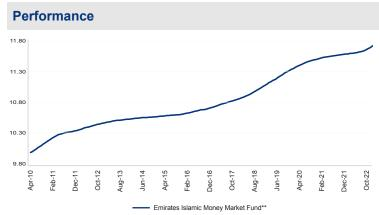
The fund is a Shari'a compliant investment that aims to achieve a higher profit return than traditional Shari'a compliant bank deposits. The fund will primarily invest in a diversified portfolio of Shari'a compliant money market instruments such as Murabaha and Wakala, including collectives investing in such instruments. Assets will be diversified across a range of durations and liquidity terms in order to maximise potential for higher profit without unduly increasing volatility or impeding regular liquidity.

The fund is a sub fund of Emirates Funds Limited, a Shari'a compliant investment company registered with limited liability in Jersey, the Channel Islands. The fund will adhere to Shari'a law as advised by the Fatwa and Shari'a Supervision Board of Emirates NBD Asset Management Limited.

Team

With one of the longest track records in the MENA region, Emirates NBD Asset Management operates as an independent asset manager based in the DIFC and backed by Emirates NBD Bank PJSC, one of the largest financial service groups in the UAE.

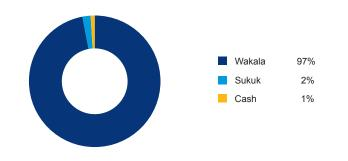
The Fund is managed by Bindu Stephen and assisted by Praveen Prasanthan who have over 17 years of combined experience at Emirates NBD Asset Management. The Head of Fixed Income, Angad Rajpal has been in the industry for almost thirteen years and is assisted by a team that includes three CFA Charter Holders who provide in-depth counterparty and company analysis, as well as a dedicated risk management function. The risk management function reports independently to the Investment Committee which provides investment oversight.



	1 Month	3 Months	Year to Date	12 Months	Since Inception	3 Years	CAGR 5 Years	Volatility 5 Years
Fund (USD Base Currency)"	0.25%	0.57%	1.14%	1.17%	17.36%	3.41%	1.56%	0.22%
Fund (GBP Hedged)"	0.25%	0.04%	-1.94%	-2.03%	-1.05%	-	-	-

** Emirates NBD Asset Management, I Share Class, bid to bid, terms with net income reinvested. GBP Share Class launch date: 07.05.20

Asset Allocation*



Emirates Islamic Money Market Fund

Fact Sheet November 2022



ASSET MANAGEMENT

Signatory of: Principles for Responsible Investment

Monthly Performance Data

	January	February	March	April	May	June	July	August	September	October	November	December	Total
2010	-	-	-	0.05%	0.25%	0.24%	0.25%	0.25%	0.25%	0.26%	0.24%	0.24%	2.05%
2011	0.25%	0.20%	0.20%	0.14%	0.15%	0.10%	0.08%	0.07%	0.07%	0.05%	0.08%	0.10%	1.49%
2012	0.10%	0.11%	0.12%	0.11%	0.10%	0.11%	0.10%	0.09%	0.08%	0.08%	0.08%	0.08%	1.16%
2013	0.08%	0.06%	0.08%	0.07%	0.02%	0.05%	0.04%	0.02%	0.04%	0.04%	0.04%	0.02%	0.64%
2014	0.04%	0.04%	0.04%	0.03%	0.02%	0.03%	0.02%	0.02%	0.02%	0.02%	0.03%	0.05%	0.37%
2015	0.04%	0.03%	0.04%	0.03%	0.02%	0.02%	0.03%	0.02%	0.02%	0.04%	0.08%	0.06%	0.45%
2016	0.07%	0.07%	0.12%	0.07%	0.09%	0.08%	0.08%	0.04%	0.04%	0.09%	0.09%	0.10%	0.96%
2017	0.12%	0.11%	0.13%	0.11%	0.12%	0.10%	0.11%	0.11%	0.10%	0.08%	0.12%	0.12%	1.32%
2018	0.14%	0.12%	0.12%	0.15%	0.17%	0.17%	0.24%	0.18%	0.20%	0.21%	0.20%	0.21%	2.14%
2019	0.22%	0.19%	0.18%	0.16%	0.24%	0.19%	0.21%	0.20%	0.20%	0.16%	0.19%	0.16%	2.35%
2020	0.20%	0.15%	0.15%	0.14%	0.14%	0.12%	0.10%	0.12%	0.09%	0.05%	0.09%	0.12%	1.49%
2021	0.07%	0.05%	0.06%	0.04%	0.04%	0.05%	0.05%	0.05%	0.04%	0.04%	0.05%	0.03%	0.58%
2022	0.05%	0.03%	0.04%	0.06%	0.07%	0.07%	0.09%	0.15%	0.17%	0.16%	0.25%		1.14%

Fund Codes and Fees

Share Class	NAV / Share (30.11.2022) [^]	Annual Management Fee	Entry Charge	ISIN	Bloomberg Code
A USD Acc	11.3288	0.50%	Up to 1%	JE00B5T1J560	EMISMMA JY
A GBP Acc	-	0.50%	Up to 1%	JE00B5WFSQ97	EMIMMAG JY
A EUR Acc	9.7990	0.50%	Up to 1%	JE00B604LZ51	EMIMMAE JY
A SGD Acc	-	0.50%	Up to 1%	JE00B6TPKF25	EMIMMAS JY
E AED Acc	-	0.50%	Up to 1%	JE00B5KXN372	EMISMME JY
S SAR Acc	-	0.50%	Up to 1%	JE00B5L0G160	EMISMMS JY
I USD Acc	11.7359	0.25%	Up to 1%	JE00B5VNNC57	EMISMMI JY
I GBP Acc	9.8956	0.25%	Up to 1%	JE00B5SWDL45	EMIMMIG JY
I EUR Acc	-	0.25%	Up to 1%	JE00B6TPR287	EMIMMIE JY
EI AED Acc	11.5350	0.25%	Up to 1%	JE00B5W2ZM52	EISMMEI JY
SI SAR Acc	-	0.25%	Up to 1%	JE00B5W41P64	EMISMMG JY
DEWS USD	9.9581	1.43%	-	JE00BK6JPT49	EIMDEWS JY

^ Pricing date as at 29.11.2022.

Emirates NBD Fund Managers (Jersey) Limited, Emirates Funds Limited, Emirates Portfolio Management PCC and all their underlying sub funds, domiciled in Jersey, are regulated by the Jersey Financial Services Commission.

The information and opinions expressed herein are made in good faith and are based on sources believed to be reliable but no representation or warranty, express or implied, is made as to their accuracy, completeness or correctness. These opinions are not intended to serve as authoritative investment advice and should not be used in substitution for the exercise of own judgment. This information, including any expression of opinion, has been obtained from or is based upon sources believed to be reliable, and is believed to be fair and not misleading. Any opinion or estimate contained in this material is subject to change without notice. Neither Emirates NBD Fund Managers (Jersey) Limited. Emirates Islamic PJSC, Emirates NBD Bank PJSC, Emirates NBD Shat Magement. Limited (Temirates NBD AM) together "Emirates NBD AM") together "Emirates NBD AM" together" together and soften t

This information is not for distribution to the general public but for intended recipients only and may not be published, circulated, reproduced or distributed in whole or part to any other person without the written consent of Emirates NBD Group. Where this information relates to the Fund or an investment product is applicable, and residing in jurisdictions where the Fund investment product is authorised to invest in the Fund investment product is applicable, and residing in jurisdictions where the Fund investment product is authorised for distribution or where on such authorised for distribution or where no such authorised in yearing of products in the Fund investment product is applicable, and residing in jurisdictions where the Fund investment product is authorised for distribution or where on such authorised for distribution or where no such authorised for distribution or where no such authorised for sitch full condition is predired. Prospective investment product may not be guaranteed and historical performances are not indicative of the future or likely performance and should not be construed as being indicative of or otherwise used as a proxy for the future or likely performance and should not be construed as being indicative of or otherwise used as a proxy for the future or likely performance and should not be construed as being indicative of or otherwise used as a proxy for the future or likely performance and should not be construed as being indicative of or otherwise used as a proxy for the future or likely performance and should not be construed as a being indicative of the principal amount investend. The information contained herein does not have any regard to the specific newstrement objectives, financial situation or the particular needs of any person. Furthermore, the Fund contains specific geographical and asset class risks, whereby it might be difficult for an investored in used in information about performance. All data contained above is source: Emirates NBD Asid to bid with net income rein

Past performance is not indicative of future performance. The value of investments and the income derived from them may go down as well as up and you may not receive back all the money which you invest

For a full outline on applicable fees, please refer to the Fund's prospectus, supplement or term sheet.