AZIMUT ISLAMIC GLOBAL SUKUK



LU1435409286 (Shariah-Compliant) SHARE CLASS: AME (USD ACC)

Unless otherwise stated, all data as of the end of November 2022

FUND OVERVIEW

The Fund aims to maximize profit income and capital appreciation by investing in Fund Category Shariah-compliant fixed- or floating rate securities of government, government-related Fund Sub-Category issuers, supranational entities and corporate issuers, including non-investment grade Fund Launch Date securities, with no restrictions in terms of rating, geographic or sector exposure. The Share Class Launch Date Fund's base currency is USD. The currency exposure is not hedged.

KEY FACTS

Islamic Sukuk 2013 2013 USD Fund Base Currency Share Class Currency USD Management Style Active Domicile Luxembourg Fund Type **UCITS** LU1435409286 ISIN Bloomberg Ticker AZMGAAU LX Equity Investor Type Retail **NAV Frequency** Daily USD 866 mln AUM

GROWTH OF HYPOTHETICAL 1,000



Performances in grey refers to unit class with ISIN LU0942875963.

Performances are displayed in the reference currency of the unit class, and is calculated on the basis of the Net Asset Value (NAV). The NAV is net of all fees, excluding only the commissions and costs incurred on the issue and redemption of units, or any taxes that may be levied. Past performance is not an indicator of current or future results.

PORTFOLIO MANAGERS & ADVISORS

Giorgio Medda (Dubai) Charles Féghali (Dubai) Faisal Ali (Abu Dhabi) Abdullah Kunt (Istanbul)

Maybank Asset Management (Singapore)

TOP FIVE HOLDINGS

| DAE SUKUK DIFC 3.75% 20-15/02/2026 | 3.3% |
|---------------------------------------|------|
| ALDAR SUKUK NO 2 3.875% 19-22/10/2029 | 3.1% |
| DP WORLD SALAA 20-31/12/2060 FRN | 2.9% |
| RIYAD BANK 20-25/02/2030 FRN | 2.7% |
| ADIB CAPITAL 18-31/12/2049 FRN | 2.7% |

ESG OVERVIEW

Overall ESG Rating

Р.

2.18%

113

FEES AND CHARGES

| Management Fees | 1.00% |
|------------------|-------|
| Max Exit Fees | Nil |
| Performance Fees | No |
| | |

HISTORICAL PERFORMANCE

| | | - | | | |
|-------|------|-------|-------|-------|--------|
| 2017 | 2018 | 2019 | 2020 | 2021 | YTD |
| 4.47% | 0.0% | 8.34% | 4.30% | 0.83% | -5.85% |

The figures shown relate to past performance. Past performance is not a reliable indicator of current or future results and should not be the sole factor of consideration when selecting a product or strategy.

FIXED INCOME METRICS

PORTFOLIO METRICS
Historical Volatility (3 years)

No. of holdings

Document (KIID).

| Veighted Average Profit Rate | 7.89 |
|------------------------------|------|
| Veighted Average Duration | 2.96 |
| verage Credit Rating | BBB- |
| | |

ROLLING PERIOD PERFORMANCE

| 1M | 3M | 6M | 1Y | 3Y | 5Y |
|-------|--------|--------|--------|--------|-------|
| 2.29% | -1.28% | -1.35% | -5.61% | -0.28% | 7.54% |

Share Class performance is calculated on a Net Asset Value (NAV) basis, with income reinvested, in Euro, net of fees.

SYNTHETIC RISK & REWARD INDICATOR

Synthetic risk and reward indicator based on the volatility of the share class of the previous 5 years.

| 1 | 1 2 | | 3 4 | | 6 | 7 |
|---------|------------|------------|-------------|------------|-----------|------|
| or more | details, p | lease refe | r to the Ke | ev Investo | r Informa | tion |

KFY RISKS

Credit Risk: Risks associated with issuers of debt securities, even those with a very high rating, may not be able to make payments to investors, or the fear associated with this risk may result in a decrease in the value of their debt securities.

Emerging Market Risk: Risks associated with investing in emerging markets. Due to their political instability, the volatility of the exchange rate of their currencies, and the limited number of investment opportunities, the risk of these markets is greater than in countries considered as developed.

Interest Rate Risk: Risks that the value of fixed-income securities will vary inversely to interest rate fluctuations.

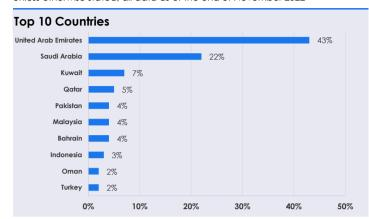
For full disclosures on all key risks, please refer to the Key Investor Information Document (KIID).

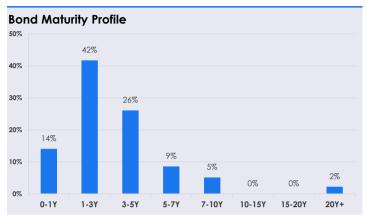
AZ ISLAMIC MAMG GLOBAL SUKUK

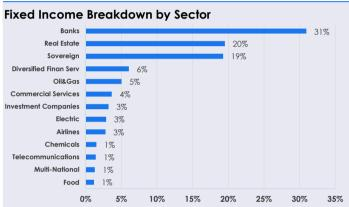


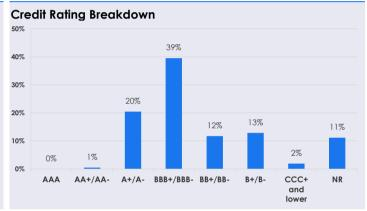
LU1435409286 (Shariah-Compliant) SHARE CLASS: AME (USD ACC)

Unless otherwise stated, all data as of the end of November 2022









AVAILABLE SHARE CLASSES

| ~ · · · · · · · · · · · · · · · · · · · | J. 17 VIV. | 05/100 | | | | | | | | |
|---|------------|--------|---------------|----------------|-----------------|---------------|---------|-------------|---------------|--------|
| ISIN | Class | Curr | Share | Max Entry Fees | Ongoing Charges | Max Exit Fees | Min Inv | Launch Date | Inv Type | Hedged |
| LU0942875963 | DIS | USD | A (USD DIS) | | 1.19% | Nil | 250,000 | 11/10/2013 | Institutional | No |
| LU0942876003 | DIS | USD | B (USD DIS) | | 1.53% | 2.50% | 250,000 | 11/10/2013 | Institutional | No |
| LU1435409286 | ACC | USD | AME (USD ACC) | | 1.33% | Nil | 1 | 11/10/2013 | Retail | No |
| LU1435409369 | DIS | USD | AME (USD DIS) | 2.00% | 1.33% | Nil | 1 | 11/10/2013 | Retail | No |
| LU2156774866 | DIS | USD | DME (USD DIS) | | 1.36% | 1.50% | 1 | 11/10/2013 | Retail | No |

Disclosure

This fund does not promote environmental and/or social characteristics within the meaning of Article 8(1) or 9(1) of the SFDR Regulation. The ESG rating of the fund is reported for informative purposes only. Legend: 4 green leaves = AAA; 3 green leaves = AA; 2 green leaves = A; 1 green leave = BBB; 1 grey leave = BB, B, CCC or rating not available.

The value of investment interests can fall as well as rise. Any capital invested may be at risk and you may not get back some or all of your original capital. The value of investments and any income is not guaranteed and can go down as well as up and may be affected by exchange rate fluctuations. This means that an investor may not get back the amount invested

The source of sectoral classification used in Breakdown by Sector chart is the Bloomberg field Industry Group.

Notices

This is a marketing document intended for informational and/or marketing purposes only, and is only intended for persons residing in jurisdictions where the relevant funds are authorised for distribution or where no such authorisation is required. This document is confidential and is only intended for use by the person(s) to whom it was delivered. This document may not be reproduced (in whole or in part) nor may it be delivered, provided, sent, or in any other way made accessible to any other person without the prior written approval of Azimut Investments S.A. Unless otherwise stated, this document reflects the opinion of Azimut Investments S.A. as of the date of issue. This document does not constitute an offer or a solicitation to purchase, subscribe to, or sell any currency, funds, products of financial instruments, is made any investment, or to particular tracing strategy in any jurisdiction where such an offer or any offer or invitation. Azimut Investments S.A. assumes no responsibility for the correctness of the data, information and opinions contained in this document may come from third-party sources, either in whole or in part, and Azimut Investments S.A. shall consequently bear no liability for any inaccuracies in the content of such information. Therefore, while Azimut Investments S.A. has taken every reasonable measure to ensure that this information meets the requirements of reliability, correctness, occuracy and relevance, the information itself is provided without any guarantee of any kind. Azimut Investments S.A. has the right to madify the contents of this document any time and at its sole discretion, without, however, assuming any obligations or guarantees for the information itself is provided without any guarantee of any kind. Azimut Investments S.A. be right to madify the contents of this document any time and at its sole discretion, without, however, assuming any obligations or guarantees for the information itself is provided without any guarantee of any kind. Azimut Investments